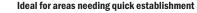




### Ideal for home lawns, parks & school grounds · Designed for sun & light shade · Fast to establish & easy to maintain · Able to perform under varying conditions New Seed: 4 - 6 Over Seed: 2 - 4 (LBS/1,000 SQ FT)

50% Kentucky Bluegrass (LXQ 110 Brand) 25% Perennial Ryegrass (LXQ 220 Brand) 25% Creeping Red Fescue (LXO 330 Brand)

# auick-2-gro AVAILABLE IN 5, 20 & 50#



- Mix performs well in full sun to light shade
- · Germinates quickly & grows rapidly
- · Excellent choice when fast results are required

New Seed: 4 -6 Over Seed: 2 - 4 (LBS/1.000 SO FT)

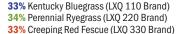
25% Kentucky Bluegrass (LXQ 110 Brand) 25% Perennial Ryegrass (LXQ 220 Brand) 25% Creeping Red Fescue (LXO 330 Brand) 25% Annual Ryegrass (LXO 550 Brand)

# sunny place **AVAILABLE IN 5, 20 & 50#**

## Ideal for home lawns & commercial landscapes

- Combines quality turf with long-term persistence
- · Great for over seeding bare spots or thin areas

New Seed: 4 -6 Over Seed: 2 - 4 (LBS/1,000 S0 FT)



# **IMPROVED**

# **FORMULA**

A-LIST

ST

### Ideal for hillsides, deep roughs, RV parks & cabin sites

- · Perfect for difficult to manage sites
- · Thrives in infertile, dry, neglected soil or deep shade
- Prefers little to no maintenance & mowing

## New Seed: 6 - 8 Over Seed: 3 - 4 (LBS/1,000 SQ FT)

34% Creeping Red Fescue (2 Elite Varieties) 33% Chewings Fescue (2 Elite Varieties) 33% Hard Fescue (1 - 2 Elite Varieties)

## **IMPROVED FORMULA**

### Ideal for home lawns with moderate to densely shaded areas

- · Improved shade tolerant varieties
- Provides an even transition from shaded to full sun
- Great for revitalizing "thinned out" shaded areas

New Seed: 5 - 8 Over Seed: 3 - 4 (LBS/1,000 SQ FT)

40% Chewings Fescue (2 Elite Varieties) 40% Creeping Red Fescue (2 Elite Varieties) **10%** Kentucky Bluegrass (1 Elite Variety) **10%** Perennial Ryegrass (1 Elite Variety)



shady place

shady place

AVAILABLE IN 5. 20 & 50#

A CROSSE info@laxseed.com | 800.356.SEED SEED lacrosseseed.com | earthcarpet.com

choice sun and shade® **AVAILABLE IN 5, 20 & 50#** 

### Ideal for establishing premium lawns or upgrading existing turf

- · Strong winter survival
- · Excellent for new lawns or upgrading existing turf
- · Improved varieties for better color, shade tolerance & disease resistance

### New Seed: 4 -6 Over Seed: 2 - 4 (LBS/1,000 SQ FT)

- 40% Kentucky Bluegrass (3 Elite Varieties) 30% Perennial Ryegrass (3 Elite Varieties) 15% Creeping Red Fescue (1 Elite Variety)
- 15% Chewings Fescue (1 Elite Variety)

## madison parks<sup>®</sup> AVAILABLE IN 5. 20 & 50#

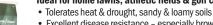
# Ideal for establishing premium lawns or upgrading existing turf

- · Establishes permanently
- · Improved varieties for better color, shade tolerance & disease resistance

New Seed: 4 -6 Over Seed: 2 - 4 (LBS/1,000 SQ FT)

50% Kentucky Bluegrass (4 Elite Varieties) 25% Perennial Ryegrass (1 Elite Variety) 25% Creeping Red Fescue (1 Elite Variety)

# green resistor®



- Excellent disease resistance especially brown patch
- Can stay green where rainfall or irrigation is limited

New Seed: 8 - 10 Over Seed: 4 - 8 (LBS/1,000 S0 FT)

**100%** Tall Fescue (4 Elite Varieties)

# tuff stuff® AVAILABLE IN 5, 20 & 50#



### Ideal for high traffic areas & golf course roughs

- Replaces Top Athletic & Watertight H20
- · Tolerates heat, drought & poor, sandy or loamy soils
- Fast germination & establishment
- New Seed: 8 10 Over Seed: 4 8 (LBS/1,000 SQ FT)

90% Tall Fescue (3 Elite Varieties) 10% Kentucky Bluegrass (1 Elite Variety)

# sports park® os VAILABLE IN 20 & 50#

## Ideal for renovating athletic fields & playgrounds

- Contains gray leaf spot tolerant perennial ryegrasses Thick turf with moderate to high maintenance
- · Establishes quickly & recovers rapidly to wear
- New Seed: 3 5 Over Seed: 2 3 (LBS/1,000 S0 FT)

50% Kentucky Bluegrass (3 Elite Varieties) 50% Perennial Ryegrass (2 Elite Varieties)

### ELITE VARIETY = Improved variety holding the most distinguished characteristics of that species

# Earth Carpet<sup>®</sup> Turf Mixes

# Larth / Carpet THE SCIENCE IS IN THE SEED

# Stand Out. In A Good Way.

Landscapes get noticed. We'll help you stand out for the right reasons.

Earth Carpet® 2020 2-010\_EC\_11062020

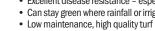
ST Spreadin

XRE-

A-LIST

Spreading

Ideal for home lawns, athletic fields & golf course roughs











LXQ





MIXES

SLOPE





**RYEGRASS** 

જ

BLUEGRASS



### Stand Out. In a Good Way.

As a turf leader for 100 years, we know how to transform a lawn. Our quality mixes are known to produce beautiful lawns that you'll take pride in and create curb appeal that adds value.

### Sweat Less. Spend Less.

MIX PERCENTAGES

Our seed not only delivers consistent results, but also saves money and time. Quality seed means less cost and labor on water, fertilizer, pest control and excessive mowing. Higher quality turf with less work. Guaranteed.

### The Science is in the Seed

Growing lush, green turf with the "wrong" seed is like growing an apple tree from pumpkin seed - no amount of effort will give you the desired result. At Earth Carpet<sup>®</sup> we cultivate the right seeds for the right conditions.

### Seed for Any Need

Whatever your project, conditions or budget, Earth Carpet® has you covered. Our versatile portfolio offers a variety of proven products, from economy to elite options, to fit each unique goal.

				IVII								≻								
	ent Kent	LXQ ucky	Pere	<u>LXQ</u> nnial	LXQ Annual	Cree	LXQ eping	Chewings	Hard	<b>EFF</b>	SEE LBS/1,0 NEW	DING DOO SQ F	AT 1	WEAR Drought	TRAFFIC	SPREADING Technology	EXTREME Rhizome Expression	SHADE Tolerance	GENETICS	
		grass	Ryeg		Ryegrass				Fescue	Fescue	NEW	OVER	Ŧ	DR VE	Ľ	SE	ΩŦΩ	35 S	GE	
PROFESSIONAL LANDSCAPE M	IXES																_		<u></u>	
choice sun & shade	40		30			15		15			4 - 6	2 - 4	4	4 3	4	ST Spreading Technology			ELITE	Ideal for establishing premium lawns or upgrading existing turf
madison parks <sup>®</sup>	50		25			25					4 - 6	2 - 4	4	4 3	4	ST Spreading Technology			ELTE	Ideal for establishing premium lawns or upgrading existing turf
spartan <sup>®</sup> GRADE A	40		20			20		20			4 - 6	2 - 4	4	4 3	4	<b>ST</b> Spreading Technology			ELTE	Ideal for establishing premium lawns or upgrading existing turf
wear-n-tear®	40		40			10		10			4 - 6	2 - 4	4	4 3	4	ST Spreading Technology			ELTE	Ideal for establishing premium lawns or upgrading existing turf
GENERAL LANDSCAPE MIXES																				
park place <sup>®</sup>		50		25			25				4 - 6	2 - 4	4	4 3	3				LXQ	Ideal for home lawns, parks & school grounds
sunny place®		33		34			33				4 - 6	2 - 4	3	3 3	3				LXQ	Ideal for home lawns & commercial landscapes
quick-2-gro		25		25	25		25				4 - 6	2 - 4	3	3 3	3				LXQ	Ideal for areas needing quick establishment
michigan green®		15		15	30		40				4 - 6	2 - 4	3	33	3				LXQ	Ideal for the Great Lakes Region & easy on your budget
KENTUCKY BLUEGRASS & PERENNIAL RYEGRASS BASED MIXES																				
blue carpet <sup>®</sup>			ILAUU I	DAJED	, MIALO						2 - 4	1 - 3	4	53	5				ELTE	Ideal for golf course tees, fairways & fine home lawns
pro-sports <sup>®</sup>	80		20								3 - 5	2 - 3	4	53	5	<b>ST</b> Spreading Technology			ELTE	Ideal for sports fields & other high performance areas
sports park OS	50		50								3 - 5	2 - 3	4	53	4	ST Spreading Technology			EITE	Ideal for renovating athletic fields & playgrounds
champion			100								6-8	3 - 5	4	53	4	<b>ST</b> Spreading Technology			ELITE	Ideal for renovating athletic fields & high traffic areas
SLOPE & SHADE MIXES														_						
IMPROVED Care-free						34		33	33		6 - 8	3 - 4	3	2 4	3					Ideal for hillsides, deep roughs, RV parks & cabin sites
IMPROVED shady place®	10		10			40		40			5 - 8	3 - 4	3	2 3	3	ST Spreading Technology			ELTE	Ideal for home lawns with moderate to densely shaded areas
TALL FESCUE BASED MIXES																				
green resistor®										100	8 - 10	4 - 8	5	55	5		Spreading Tail Fescue		ELTE	Ideal for home lawns, athletic fields & golf course roughs
IMPROVED C tuff-stuff®	10									90	8 - 10	4 - 8	5	55	5		Spreading Tail Fescue	D	ELTE	Ideal for high traffic, athletic fields & golf course roughs
A-LIST Survivor	15		15			15		15		40	8 - 10	4 - 8	4	45	5	Spreading Technology	XRE+ Spreading Tall Fescue	O	ELTE	Ideal for low maintenance sites

Elite

Varieties

ELITE





LXCR Branded P Components



Spreading Expression +

Shade